

RainLight - Photo diode non linearity compensation

Contents

1. Scope	1	
2. Nonlinear behavior of photo diode	1	
3. MLX RLS PD compensation	2	
4. Instructions to find the correct parameters	3	
5. Disclaimer	5	

1. Scope

This document describes how the photo diode nonlinear behavior is compensated by the Melexis RainLight sensors. It also gives instructions which will lead the user to find the optimized parameter settings for PD COMP registers.

2. Nonlinear behavior of photo diode

The photo diode current is not linear proportional with the input light power density. To translate this effect into a rain light sensor system, it means that **for different ambient light conditions**, **the same light pulse level will give a different photo current pulse** in the photo diode.

This effect exists in all types of photo diodes from all suppliers, but the amplitude of nonlinearity can be different. If one normalizes the pulse amplitude at absolute dark condition, or 0 DC photo current, the relative amplitude of light current signal caused by same light pulse for all different ambient light current conditions can be drawn like the chart below.

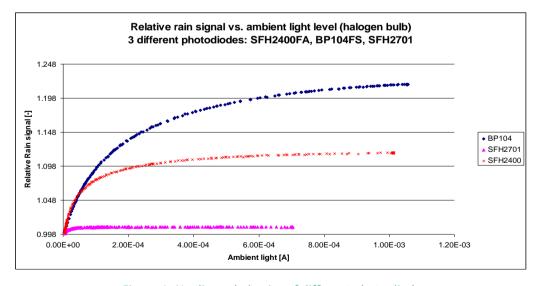


Figure 1: Nonlinear behavior of different photo diode

The curves have a logarithmic shape. The shape of the nonlinear curve is not only photo diode type depended, but also light source spectrum depended. Even for the same photo diode in a different optics system or in a different windshield, the effect of this nonlinearity could be different.

Once photo diode, optical system and glass are fixed, the nonlinear property should be unique.



RainLight - Photo diode non linearity compensation

3. MLX RLS PD compensation

As the DC part of photo current is flowing into the MLX RLS and is measured by the chip itself, the current is used further as input for the PD compensation circuit. Based on this input current, the PD compensation circuit will generate 5 different reference currents like the 5 blue curves in the picture blow.

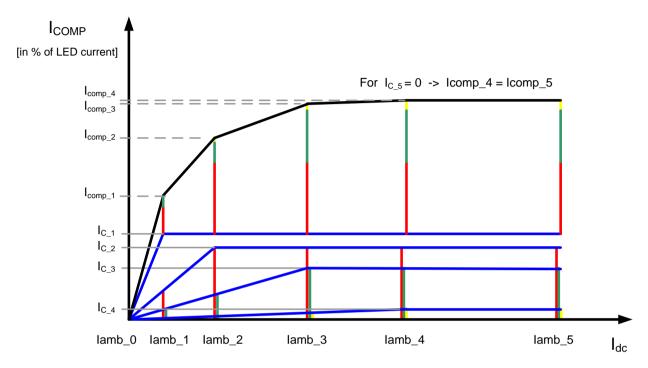


Figure 2: Example of a compensation curve I_{COMP} for $I_{C_{-5}}=0$. The dc-currents of the corner points are fixed in the design and cannot be influenced. The compensation components $I_{C_{-1}}...I_{C_{-5}}$ are defined by the registers DC_COMP_IC1...5 with 4bits each. The resulting compensation characteristics are shown in the black graph.

For each current, the amplitude of the max current, or Ic_x level displayed in the picture above, can be controlled by the setting of PC_COMP_ICx<3:0> register. In the end those 5 reference currents are summing together to form Piece Wise Linear curve as shown as the black curve in the picture above.

The resulting curve is inversed and multiplexed together with the DAC output. In this way the exponential like nonlinear PD current will be internally compensated within tolerated error rate.



RainLight - Photo diode non linearity compensation

The chart below shows an example of the compensation.

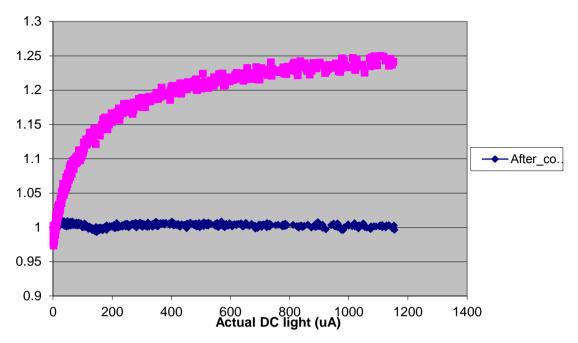


Figure 3: comparison between before and after PD compensation

4. Instructions to find the correct parameters

In the MLX RLS datasheet is a description on how to calculate those parameters. Normally after calculation, a reasonable result will be found. However those values will never be perfect as the calculations are based on theoretical parameters. As a consequence, some fine tuning has to be performed to get the optimized settings.

The steps to fine tune the setting are as follows.

Step 1:

For a certain type of optical module and glass, one should first sweep the ambient light from dark to the most bright condition without DC compensation applied (EN_DCCOMP = 0), until the DC light measured by the MLX RLS reaches 900uA. A halogen lamp is suggested as a light source as it is the most similar to sunlight.

Step 2:

Calculate the input current for a rain signal based on GAIN_ADJ settings and DC input current. Normalize the rain signal to 1 when the DC light input is 0 and draw the curve as in Fig1.

Step 3:

Find the 5 input points which are needed in the formula described in the datasheet.

Step 4

Calculate PD_COMP_ICx<3:0> values using the datasheet description and write it into the registers. Enable DC_COMP and perform the sweep again. Check if result is fine.

Step 5:

If the result curve shows over compensation, one should decrease the PD_COMP_IC<3:0> values.



RainLight - Photo diode non linearity compensation

If the result curve shows under compensation, one should increase the PD COMP ICx<3:0> values.

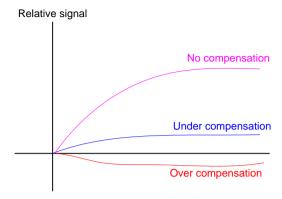


Figure 4: over and under compensation

Please always change the register value of PD_COMP_IC5<3:0> first. Then modify 4, 3, 2, 1 and 0. After every modification, rewrite the values into the registers to evaluate the result.

The reason to start with changing PD_COMP_IC5 can be explained by looking at Figure 2. The slope of the last piece of the curve is controlled by only one reference current input (PD_COMP_IC5<3:0>) while are the other pieces are the sum of multiple reference currents.

After piece 5 is defined, one can continue to piece 4 and so on.

Note: when playing with PD_COMP_IC5<3:0>, the target is to get the maximum "flatness" of the compensated part, not the smallest error. If all the pieces are tuned like this, the best result will be achieved.

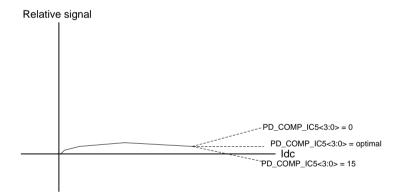


Figure 5: optimize each setting



RainLight - Photo diode non linearity compensation

5. Disclaimer

The content of this document is believed to be correct and accurate. However, the content of this document is furnished "as is" for informational use only and no representation, nor warranty is provided by Melexis about its accuracy, nor about the results of its implementation. Melexis assumes no responsibility or liability for any errors or inaccuracies that may appear in this document. Customer will follow the practices contained in this document under its sole responsibility. This documentation is in fact provided without warranty, term, or condition of any kind, either implied or expressed, including but not limited to warranties of merchantability, satisfactory quality, non-infringement, and fitness for purpose. Melexis, its employees and agents and its affiliates' and their employees and agents will not be responsible for any loss, however arising, from the use of, or reliance on this document. Notwithstanding the foregoing, contractual obligations expressly undertaken in writing by Melexis prevail over this disclaimer.

This document is subject to change without notice, and should not be construed as a commitment by Melexis. Therefore, before placing orders or prior to designing the product into a system, users or any third party should obtain the latest version of the relevant information.

Users or any third party must determine the suitability of the product described in this document for its application, including the level of reliability required

This document as well as the product here described may be subject to export control regulations. Be aware that export might require a prior authorization from competent authorities. The product is not designed, authorized or warranted to be suitable in applications requiring extended temperature range and/or unusual environmental requirements. High reliability applications, such as medical life-support or life-sustaining equipment or avionics application are specifically excluded by Melexis. The product may not be used for the following applications subject to export control regulations: the development, production, processing, operation, maintenance, storage, recognition or proliferation of:

- 1. chemical, biological or nuclear weapons, or for the development, production, maintenance or storage of missiles for such weapons;
- 2. civil firearms, including spare parts or ammunition for such arms;

and determine whether it is fit for a particular purpose.

- 3. defense related products, or other material for military use or for law enforcement;
- 4. any applications that, alone or in combination with other goods, substances or organisms could cause serious harm to persons or goods and that can be used as a means of violence in an armed conflict or any similar violent situation.

No license nor any other right or interest is granted to any of Melexis' or third party's intellectual property rights.

If this document is marked "restricted" or with similar words, or if in any case the content of this document is to be reasonably understood as being confidential, the recipient of this document shall not communicate, nor disclose to any third party, any part of the document without Melexis' express written consent. The recipient shall take all necessary measures to apply and preserve the confidential character of the document. In particular, the recipient shall (i) hold document in confidence with at least the same degree of care by which it maintains the confidentiality of its own proprietary and confidential information, but no less than reasonable care; (ii) restrict the disclosure of the document solely to its employees for the purpose for which this document was received, on a strictly need to know basis and providing that such persons to whom the document is disclosed are bound by confidentiality terms substantially similar to those in this disclaimer; (iii) use the document only in connection with the purpose for which this document was received, and reproduce document only to the extent necessary for such purposes; (iv) not use the document for commercial purposes or to the detriment of Melexis or its customers. The confidentiality obligations set forth in this disclaimer will have indefinite duration and in any case they will be effective for no less than 10 years from the receipt of this document.

This disclaimer will be governed by and construed in accordance with Belgian law and any disputes relating to this disclaimer will be subject to the exclusive jurisdiction of the courts of Brussels, Belgium.

The invalidity or ineffectiveness of any of the provisions of this disclaimer does not affect the validity or effectiveness of the other provisions. The previous versions of this document are repealed.

Melexis © - No part of this document may be reproduced without the prior written consent of Melexis. (2020)

IATF 16949 and ISO 14001 Certified